### **Product Range**



## Famiglia

Designed by PearsonLloyd for Allermuir as a harmonious collection of seating and tables, the all new Famiglia suits both formal and informal settings. Reimagined with improved comfort and refined silhouettes, the family's subtle update includes 3 new models. Famiglia includes low, mid, high-back and lounge chairs, as well as light work tables. These are complemented by a range of occasional and light work tables for informal or formal needs. Design by PearsonLloyd





### Design PearsonLloyd

Luke Pearson and Tom Lloyd first met while studying Furniture Design and Industrial Design respectively, at London's prestigious Royal College of Art. They set up their multi award winning design studio in 1997. Since then the studio has created stunning solutions for a variety of international clients from the aviation, workplace, urban design and healthcare sectors identifying and responding to shifting patterns of behaviour in contemporary life.

### Famiglia - Lounge

### **Standard Features**

(\* - Selected models only) Moulded foam construction Fully upholstered Solid Ash frame\* Tubular steel frame 4 Star Aluminum auto return tubular steel frame\* Plastic glides\*

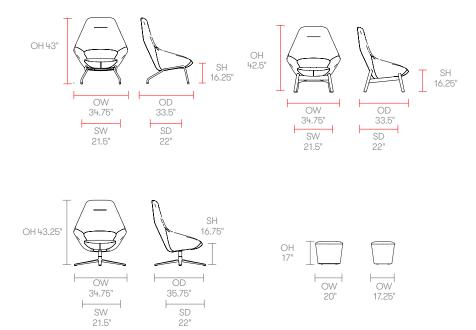
### **Optional Features**

Plastic glides with felt\* Two-tone upholstery

#### **Performance Standards**

BS EN 16139:2013 - Level 2 ANSI/BIFMA X5.1-2017

## Dimensions



### Famiglia - Low back

### **Standard Features**

(\* - Selected models only)
Moulded foam construction
Fully Upholstered
Aluminum leg connector frame\*
Tubular steel frame on 2" hard wheel castors\*
Tubular steel frame\*
Plastic glides\*
4 Star Aluminum auto return swivel base\*
5 Star Aluminum swivel base with height

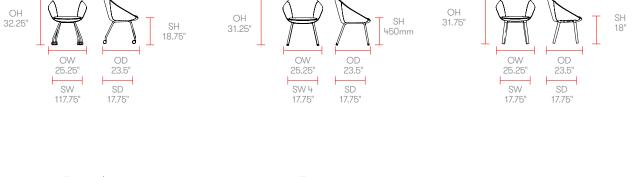
### Dimensions

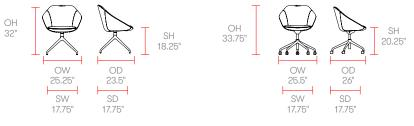
adjustment on 2" casters\* **Optional Features** 

2" Soft wheel castors in Black\* 4 star auto return base on glides\* Plastic glides\* Plastic glides with felt\* Two-tone upholstery

#### **Performance Standards**

BS EN 16139:2013 - Level 2 ANSI/BIFMA X5.1-2017





### Famiglia - Mid back

#### **Standard Features**

(\* - Selected models only) Moulded foam construction with dual density foam Fully upholstered Tubular steel reclinded frame\* Tubular steel frame\* Solid Ash frame\* 5 Star Plastic base\* Dynamic free-floating recline and forward tilt with height adjustment\*

## Dimensions

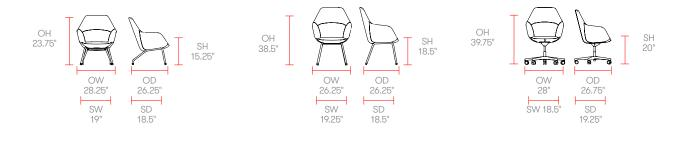
65mm hard wheel castors\* Plastic glides\*

### **Optional Features**

5 Star Aluminum swivel base\* 65mm Soft wheel castors\* Plastic glides with felt\* Two-tone upholstery

#### **Performance Standards**

BS EN 16139:2013 - Level 2 ANSI/BIFMA X5.1-2017





### Famiglia – High back

#### **Standard Features**

(\* - Selected models only) Moulded foam construction with dual density foam Fully upholstered Tubular steel reclinded frame\* 4 Star Aluminium auto return swivel base\* Plastic glides\*

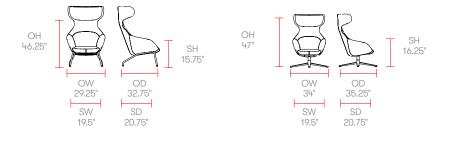
### **Optional Features**

Plastic glides with felt\* Two-tone upholstery

#### **Performance Standards**

BS EN 16139:2013 - Level 2

## Dimensions



### **Environmental Performance**

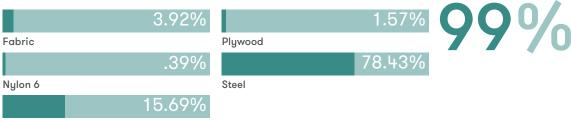
#### **Material Content**

Components are constructed of the following

#### **Recycled Content**

Contains up to 35.50% of Recycled Material Recyclability

The range is 100% recyclable



PU Foam

## **Finish Options**

Solid Ash legs and frame can be stained or colour washed.

4 Star, 5 star and Tubular steel 4 leg frames are available in New Black, White, Soft Gold, Soft Silver, Dark Bronze and Deep Mulberry.

4 Star and 5 star swivel bases are available in Polished Aluminum.

### **Metal Finishes**



\*Polished Aluminum not available for all codes

### Solid Wood Leg Finish



Solid Ash with Clear Finish

### Wood Stains based on Ash

Dark Bronze



White Oak

Cherry

American Walnut

Deep Mulberry

Dark Walnut Wenge

Color Washes Based on Ash

White as Snow	Back to Black	Slate Grey	Smoke Gray	Vintage Red	Ruby Red	Fern Green	Peacock Green	Blue Skies
Sapphire	Orange	Mellow	Nut Brown	Turtle Dove	Sherbet	Blush Pink		

Famiglia